

# Daily Derivatives & Market Report

#### **CONTENTS**

Page No.	Particulars
2	Market Summary
3	Nifty Futures – Derivatives Snap
4	Bank Nifty Futures – Derivatives Snap
5	Activity in Nifty Options
6	What do Nifty Technical suggest
7	Derivative Analysis
8	Disclaimer

# Index Trend Analysis

Pivot(Daily)	Close	S2	<b>S</b> 1	Pivot	R1	R2	Daily	Weekly	Monthly
Nifty	8469	7947	8208	8668	8929	9388	Sell	Sell	Neutral
Sensex	28870	27039	27954	29528	30443	32017	Sell	Sell	Neutral
Nifty Futures	8442	7940	8191	8631	8882	9322	Sell	Sell	Neutral
Bank Nifty	20580	18855	19717	21131	21994	23407	Sell	Sell	Neutral
CNX IT	11753	11142	11448	11949	12255	12757	Sell	Sell	Neutral
CNX Midcap	12595	11772	12183	12871	13283	13971	Sell	Sell	Sell
CNX Small Cap	4019	3755	3887	4130	4262	4505	Sell	Sell	Sell



#### Market Summary

Domestic Indices	Close	Points	% Chg
SENSEX	28869.51	-1710	-5.59
NIFTY	8468.80	-498.25	-5.56
MIDCAP	11105.14	-565.02	-4.84
SMLCAP	10182.99	-660.80	-6.09
BSEFMC	9047.01	-292.85	-3.14
AUTO	12450.63	-653.33	-4.99
POWER	1348.50	-94.28	-6.53
REALTY	1506.97	-97.74	-6.09
BSE IT	11563.90	-329.35	-2.77
BANKEX	23523.63	-1769	-6.99
OILGAS	9805.12	-333.58	-3.29
METAL	6118.10	-163.91	-2.61

Currency Futures	Close	Pre. Pts	% Chg
27-Mar-20 USD-INR	74.41	-0.01	-0.02
27-Mar-20 EUR-INR	81.68	-0.44	-0.54
27-Mar-20 GBP-INR	88.80	-1.46	-1.61
27-Mar-20 JPY- INR	69.22	-0.39	-0.56

Advance/ Decline	Adv	Dec	Un Ch.
NSE	248	1669	95
BSE	346	2045	141

FII/DII Capital Mkt*	Buy	Sell	Net
FII	6853	11939	(5085)
DII	11245	7609	3636

<sup>\*</sup>NOTE: - FII AND DII data figure is provisional

#### Market Commentary

Meltdown continued in Indian equity markets on Wednesday, with Sensex and Nifty closing lower by over 5.55% each. The start of the day was on a positive note, as a research report by State Bank of India stated that a combination of monetary as well as fiscal policy measures are called for to salvage the economy from the collateral damage from the fallout of the spread of coronavirus disease-COVID-19. However, key indices soon turned negative, after S&P Global Ratings lowered India's economic growth forecast to 5.2% for 2020, saying the global economy is entering a recession amid the coronavirus pandemic.

Bears hold their tight grip over the Dalal Street throughout the trading day, on the back of weak cues from the global markets. Market participants paid no heed towards Fitch Solutions' latest report stating that the Reserve Bank of India (RBI) is expected to cut key interest rates by 175 basis points (bps) during the fiscal year starting April 1, up from earlier estimate of 40 bps reduction, in order to combat the economic shock from the coronavirus outbreak. As per Fitch Solutions, India's real GDP growth is likely to pick up slightly to 5.4 per cent in 2020-21, from its estimate of 4.9 per cent in the current fiscal.

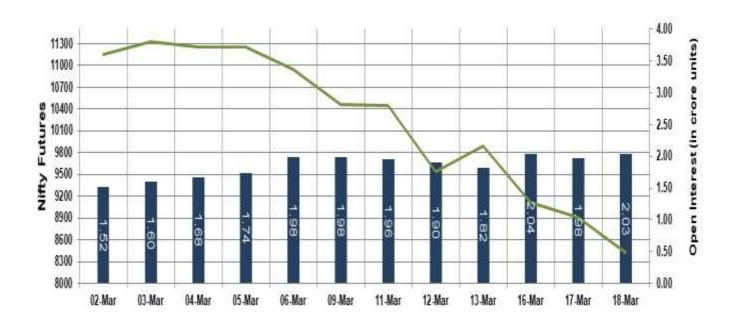
### Market Turnover & FII Derivative Data

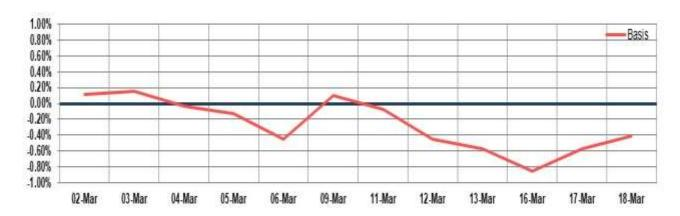
Market TO	Current	Previous	Net%
BSE CASH	3365	2667	26
NSE CASH	58226	50240	16
NSE FO	1010921	645831	57

FII Derivatives	Buy	Sell	Net
Ind. Futures	9108.99	8809.07	300
Ind. Options	176210	174436	(377)
Stk. Futures	21653	21305	1247
Stk. Options	2577.89	2564.26	14



# Nifty Futures

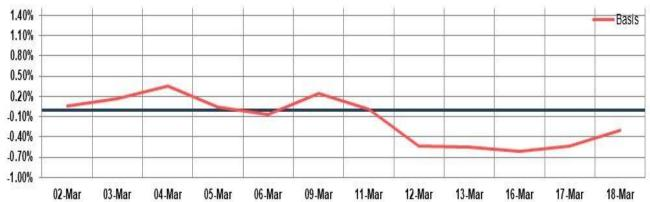






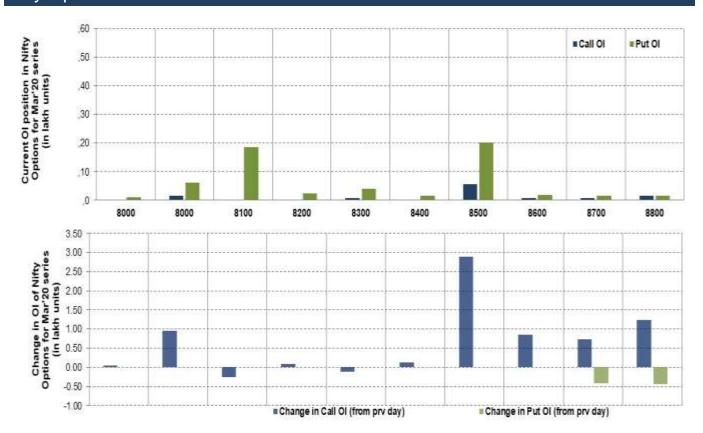
# Bank Nifty Futures







## Nifty Options

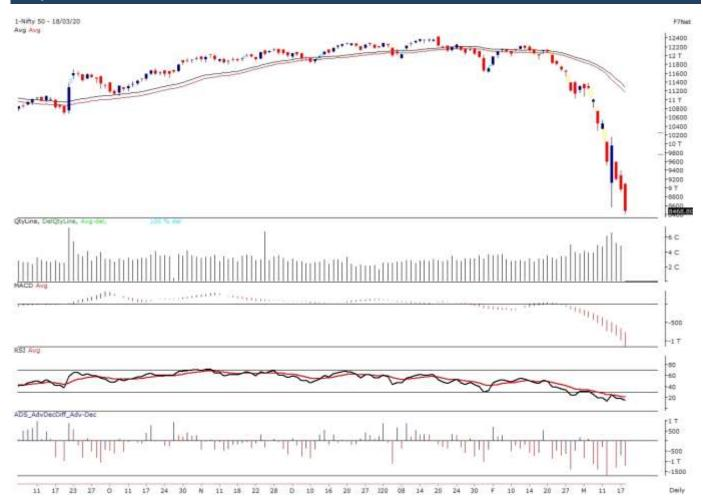


Note – Change in OI of Nifty Options refers to change from previous trading day Source-NSE, SIHL Derivatives Research (Institutional Equities)

- → Among Nifty calls 8,500SP from the Feb month expiry was the most active call with an addition of 0.30 million in open interest.
- → Among Nifty puts 8,500P from the Feb month expiry was the most active put with an addition of 0.01 million open interests.
- → The maximum OI outstanding for Calls was at 8,500 SP (0.60mn) and that for Puts was at 8,500 SP (2.02mn)



## Nifty Technical & Indices Levels



Nifty Cash prices have settled at 8468.80 down by 5.56 percent from the previous close. On the upper side it has resistance of 8680 and 8850 levels, while lower side it has support of 8250 and 8010 levels. Intraday traders should be cautious and take position accordingly.



#### Disclaimer:

The Information provided by SMS or in newsletter or in any document has been prepared by Shah Investor's Home Ltd (SIHL). The Information provided by SMS or in newsletter does not constitute an offer or solicitation for the purchase or sale of any financial instrument or as an official confirmation of any transaction. The information contained herein is from publicly available data or other sources believed to be reliable, but we do not represent that it is accurate or complete and it should not be relied on as such. SIHL or any of its affiliates/ group companies shall not be in any way responsible for any loss or damage that may arise to any person from any inadvertent error in the information contained in this report or SMS. This Information provided by SMS, reports or in newsletter is provided for assistance only and is not intended to be and must not alone be taken as the basis for an investment decision. The user assumes the entire risk of any use made of this information. Each recipient of this Information provided by SMS, report or in newsletter should make such investigation as it deems necessary to arrive at an independent evaluation of an investment in the securities of companies referred to in this information provided by SMS, report or in newsletter (including the merits and risks involved), and should consult his own advisors to determine the merits and risks of such investment. The investment discussed or views expressed may not be suitable for all investors. This information is strictly confidential and is being furnished to you solely for your information.

The information should not be reproduced or redistributed or passed on directly or indirectly in any form to any other person or published, copied, in whole or in part, for any purpose. The information provided by report or SMS is not directed or intended for distribution to, or use by, any person or entity who is a citizen or resident of or located in any locality, state, country or other jurisdiction, where such distribution, publication, availability or use would be contrary to law, regulation or which would subject SIHL and affiliates/ group companies to any registration or licensing requirements within such jurisdiction. The distribution of this Information provided by SMS or in newsletter in certain jurisdictions may be restricted by law, and persons in whose possession this Information provided by SMS or in newsletter comes, should inform themselves about and observe, any such restrictions. The information given or Information provided by SMS, report or in newsletter is as of the date of the issue date of report or the date on which SMS provided and there can be no assurance that future results or events will be consistent with this information. This information is subject to change without any prior notice. SIHL reserves the right to make modifications and alterations to this statement as may be required from time to time. However, SIHL is under no obligation to update or keep the information current.

Nevertheless, SIHL is committed to providing independent and transparent recommendation to its client and would be happy to provide any information in response to specific client queries. Neither SIHL nor any of its affiliates, group companies, directors, employees, agents or representatives shall be liable for any damages whether direct, indirect, special or consequential including lost revenue or lost profits that may arise from or in connection with the use of the information. Past performance is not necessarily a guide to future performance. The disclosures of interest statements incorporated in the Information provided by SMS, report or in newsletter are provided solely to enhance the transparency and should not be treated as endorsement of the views expressed in the report. The analyst for this report certifies that all of the views expressed in this report accurately reflect his or her personal views about the subject company or companies and its or their securities, and no part of his or her compensation was, is or will be, directly or indirectly related to specific recommendations or views expressed in this report.

#### About Us:

Shah Investor's Home Ltd (SIHL) is an ISO 9001:2008 Certified financial Services Company established in 1994 at Ahmadabad, Gujarat. Customer satisfaction is guaranteed through our diversified product portfolio, professional management and customer first attitude. SIHL was the first broking house in Gujarat with membership in National Securities Depository Ltd (NSDL) and was the first broking name providing services in NSE F&O in Ahmedabad. Today, SIHL ranks among the top most players in Gujarat in retail stock broking area with 45 branches, 350 franchisee across India and providing service to more than 1,25,000 clients.